

Crash

Walkthrough



A mechanic of the Omicron-5 Repair Corps

In Crash you play a repairperson assigned to fix a couple of things on the Space Marines ship SS Usagi. Unfortunately, things don't go as planned and you find yourself on a terrifying adventure, with thousands of lives depending on you!

The Beginning

Start: Space Station Gangway


fore to Aft Airlock
 f to Staging Area
 u

And everything goes to hell! Space Station Omicron-5 has exploded!

Exploring the Lower Deck

Start: Staging Area

4. wear vac suit



Space Station Omicron-5

- 5. u to Junction
- 6. p to Port-Side Crew Quarters
- 7. open cabinet
- 8. x engineering uniform
- 9. read paper (9467? Write that down)
- 10. type 9467 on keypad
- 11. read list
- 12. x storage unit
- 13. open bottom drawer
- 14. x universal game emulator
- 15. s
- 16. s to Starboard-Side Crew Quarters
- 17. read note
- 18. take slippers
- 19. look under bed
- 20. open trunk
- 21. open present
- 22. x bear
- 23. x eyes
- 24. take eyes



Universal Game Emulator



- 25. take trunk
- 26. p
- 27. d
- 28. drop trunk
- 29. a
- 30. x door
- 31. x panel
- 32. stand on trunk
- 33. x panel
- 34. take broken sensor
- 35. put new sensor in panel

Bertie the Bear™

36. a
37. a
38. save
39. a
40. undo
41. turn on boots
42. a
43. f
44. s
45. x suit
46. vent suit
47. s
48. in



Mag boots are so very important



- 50. sit in chair
- 51. f
- 52. hello
- 53. tell caller about me
- 54. yes
- 55. hello
- 56. ask arvax about mulgrew
- 57. ask mulgrew about dalmatian
- 58. computer, access code 2



Space Marines Logo




One of many Engineering consoles

- 59. ask computer about dalmatian
- 60. a
- 61. p
- 62. take hand vac
- 63. open drawer
- 64. take all
- 65. s
- 66. a

67. x engine

68. f

- 69. f
- 70. push trunk
- 71. press blue button
- 72. d
- 73. x microwave
- 74. unplug microwave
- 75. x socket
- 76. vacuum socket



An astronaut fixing a microwave (not to scale)

- 84. open bottom drawer with knife
- 85. take card
- 86. close bottom drawer
- 87. x unit
- 88. x keypad
- 89. open keypad with key
- 90. tape wires
- 91. s
- 92. a
- 93. open door with card
- 94. x door
- 95. open panel



Repair Corps badge


- 77. plug in microwave
- 78. open drawer
- 79. take knife
- 80. a
- 81. p
- 82. x unit
- 83. open bottom drawer



- 96. take blown fuse
 97. put fresh fuse in panel
 98. close panel
 99. close panel
 100. put gum in hole (oops)
 101. remove suit
 102. put gum in hole
 103. wear suit
 104. turn on boots
 105. close panel
 106. open door with card
 107. a
 108. x desk
 109. x dog
 110. x moon
- 111. open drawer




Pluto the dog



Neil the astronaut

112. take journal 113. read it 114. journal, password walrus 115. ask computer about pluto 116. journal, password charon 117. read diary 118. f 119. s 120. get on bed 121. x cabinet 122. replace screw 123. p 124. f 125. u 126. set gravity control to 1 127. jump 128. d 129. a 130. d 131. x engine part 132. x cord 133. x locker 134. turn it over 135. open it 136. a 137. a 138. attach line to hook 139. f 140. attach line to hook 141. s 142. attach line to hook 143. p 144. a 145. in



Reading the captain's journal



Spacewalking

- 146. in
- 147. push engine a
- 148. g
- 149. push engine f
- 150. push it s
- 151. push it in
- 152. push it p
- 153. push engine a
- 154. read list
- 155. computer, reboot
- 156. f
- 157. f
- 158. ask arvax about ship
- 159. z
- 160. z
- 161. ask arvax about ship
- 162. a
- 163. a
- 164. x diagram



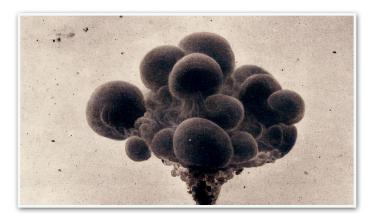
Master Sergeant R. Mu Arvax



Captain Jane Mulgrew

165. ask computer about LC 166. Og > 4 167. ask computer about RM 168. TC > 3 169. ask computer about Un 170. AH > 2 171. Og > 1 172. f





Oganesson



Anti-Helium



Tachyon Crystals




Unobtainium

Void Matter

Red Matter

174. ask arvax about ship175. f176. x command console



SS Usagi

177. touch it 178. computer, execute



New Da Nang



Artist's conception of the narrowly averted crash